

Technical Meeting on Compatibility
Between Coolants and Materials for
Fusion Facilities and Advanced Fission
Reactors
IAEA Oct. – Nov. 2023

Information for users

Ryan Wagner, Nicole Virgili, Julia Haack

Fast Reactor Technology Development Team
Nuclear Power technology Development Section
Division of Nuclear Power
Department of Nuclear Energy
International Atomic Energy Agency

email: J.Haack@iaea.org

Creating a Nucleus account



- Go to <u>nucleus.iaea.org</u>
- Click on the 'Nucleus registration' in the right part of the page



 Complete the registration form by entering all the required fields. Required fields are indicated with an asterisk (*). The email address you enter on this form must be a valid address that is owned by you.

Creating a Nucleus account



- Enter a valid password
- Confirm that you have read and agreed to the Terms of Use by clicking the I accept button.

The following messages will appear if your registration has been successful

Registration successful.

A confirmation message has been sent to your registered email address. Please follow the instructions in the email to activate your account. Once you have activated your account, you will be able to sign in to NUCLEUS.



Activating your Nucleus account



- Go to your email inbox.
- Open the email with subject line: IAEA NUCLEUS Account Created. The sender will be DO_NOT_REPLY@iaea.org.
- If you do not find the email in your inbox, please check your spam or junk mail folders.
- Click on the "Click here to activate" link in the email.



Activating your Nucleus account



- A new browser window or tab will open. If the link does not work, copy and paste the activation URL from the email into your browser's address bar.
- Your NUCLEUS Account will be activated and you will now be able to sign in to NUCLEUS using the username and password entered in the NUCLEUS Registration form. After successful activation of your account the following message will be displayed:



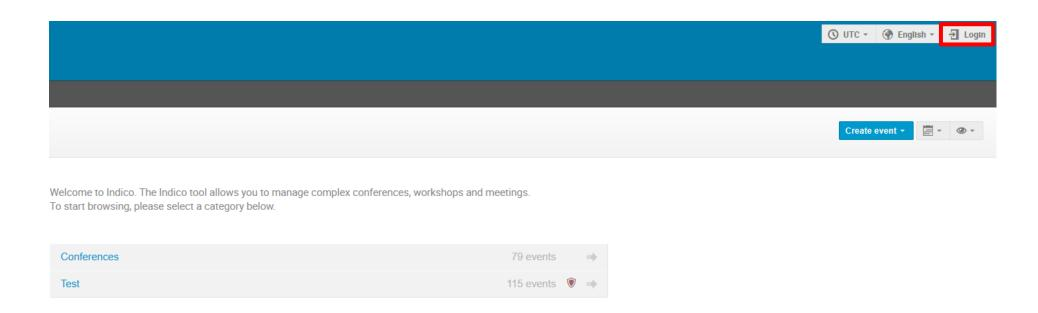
User account activated successfully. You may now sign in to NUCLEUS.



INDICO login



- Go to https://conferences.iaea.org
- In the right part of the web page, click on Login button
- Login with your NUCLEUS credentials



Technical meeting

Once you are logged in, go to <u>conferences.iaea.org/event/345</u>

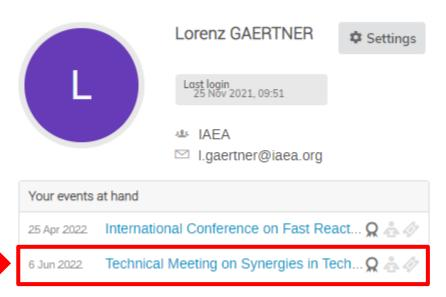
This page can also be found in your profile, after clicking on your name, roll

down menu will appear, here click on My profile



 Then you will see your profile page with events you can access

 Here click on Technical Meeting on Compatibility Between Coolants and Materials for Fusion Facilities and Advanced Fission Reactors



Dashboard

Reviewing Area

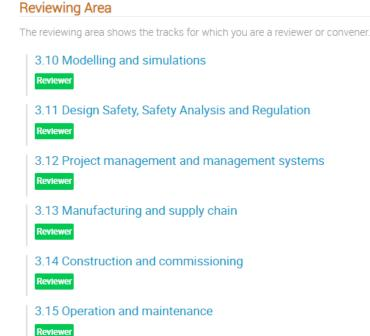


- Now you are on the page of the technical meeting
- In the left side menu, click on Reviewing Area



- It will take you to the Reviewing Area
- Here you will see the track which was assigned to you for review

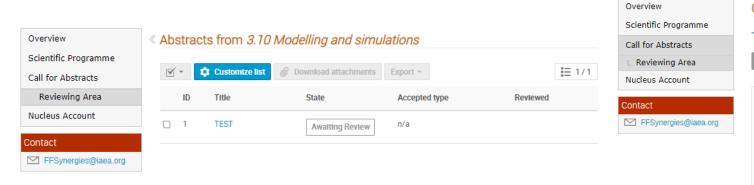




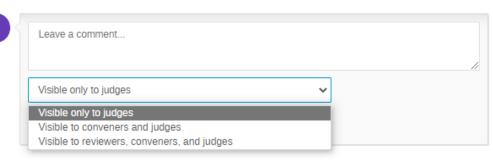
Reviewing Area

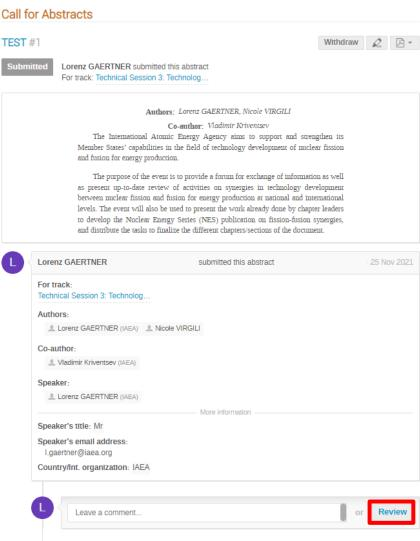


List of abstracts that is awaiting review is seen



- Select the abstract you want to review
- You will see the author, the content of the abstract and your possibility to make a review

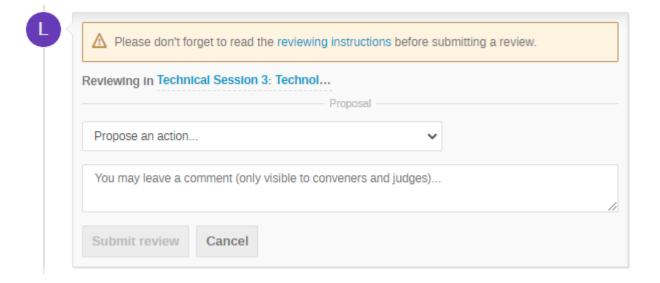


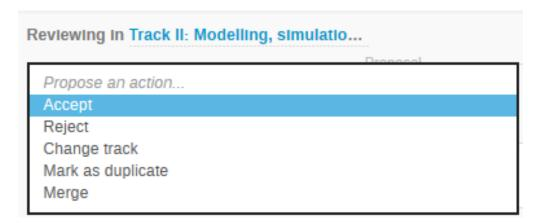


Reviewing Area



- You can Accept, Reject the abstract, propose to Change the track, Mark as duplicate or Merge the abstract.
- You can leave comments



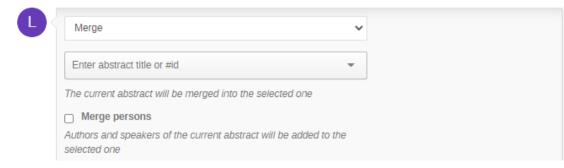




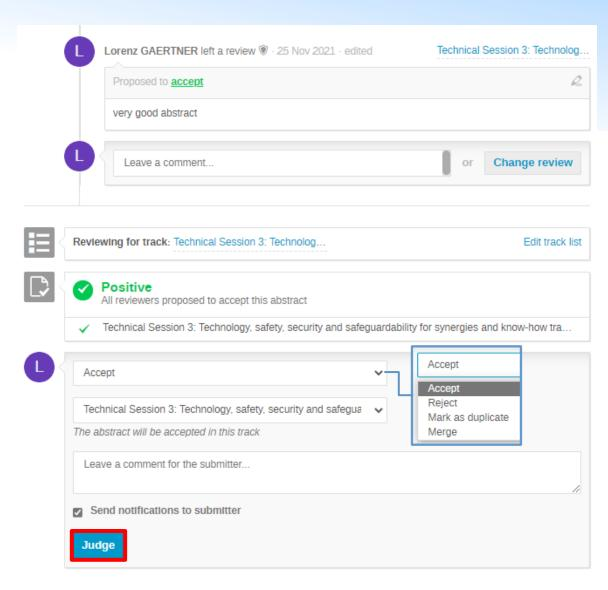




- Once you made the decision about the abstract and choose to Accept, Reject, Mark as duplicate or Merge.
- If accepted, we choose a track.
- If marked as duplicate or merged, we give the corresponding abstract title or #id



- Finally, we click on the Judge button to confirm and notify the submitter
- This is the last step of the review process





Thank You

email: L.Gaertner@iaea.org